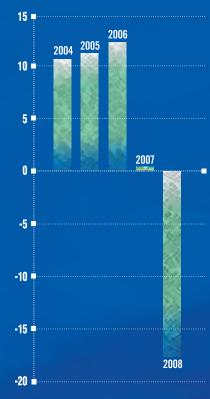
2008 FINANCIAL <u>HIGHLIGHTS</u>


Annual Investment Performance (%)

-17.60%



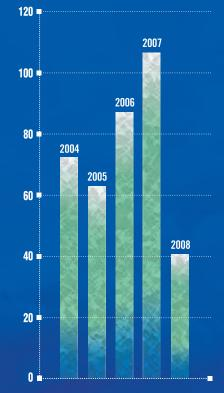
Cumulative Returns





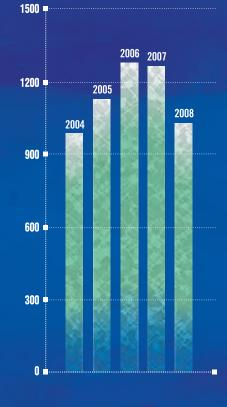
Investment Income (in millions of dollars)

\$41,547,640

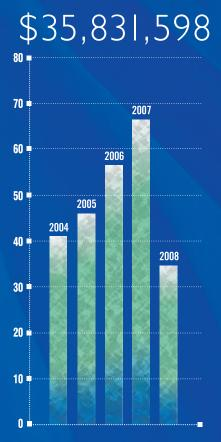


Invested Assets and Accrued Income (Market value)





Distributions to Beneficiaries (in millions of dollars)



Capital Loans to Beneficiaries (in millions of dollars)

\$78,740,167

